CORNEAL BUTTONS 12


Clear - Colored - Flat - Curved

The highest quality ever produced, at a great price.

Quality clear corneal buttons made according to your specifications, with

the pupil as low as possible or without pupil. Pupil sizes (mm): 2, 2.5, 3, 3.5, 4, 4.5

Now 2 front curves. The original steep front radius of 8mm and a new flatter front radius of 9mm for a shallower chamber. The shallow button will give a more accurate observation of the final iris result during painting or after gluing. For your thinnest, most-difficult-to-make ultrathin prostheses, use the 13 mm back radius with the new 9mm front radius.



NEW–See page 8-9

for more info on

curved corneal

backing devices.

buttons and

Flat buttons. Choose either back cut only (sharp edge) or with an edge cut of 0.5mm (thicker button). Button sizes (mm): 11, 11.5, 11.75, 12, 12.5, 13

Curved buttons. Choose button size (12, 12.5 and 13mm) and radius of back curve (13, 16 and 22mm). Available in back cut only (no edge cut).

Colored Buttons. Choose flat or curved and color (medium or dark bluegrey, medium or dark brown, and black).

Drilled Colored Buttons.

Also available with small 2mm hole drilled from behind.

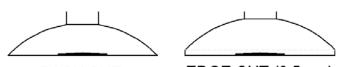
PRICES

Clear flat w/pupil: \$6.50 Clear curved w/pupil: \$6.75 Colored flat: \$6.-Colored flat drilled: \$7.-



Clear flat w/o pupil: \$5.75 Clear curved w/o pupil: \$6.75 Colored curved: \$6.50 Colored curved drilled: \$7.-

A minimum quantity of 25 buttons of any make or model is required, per order. Allow 2-4 weeks for delivery.



BACK CUT

EDGE CUT (0.5mm)

Printed In Canada



CATALOGUE FOR OCULARISTS FEBRUARY 2013



Featuring: The LIQUISTEAM-E pressurized curing units (page 2)

the Identic extra-fast set alginate (page 11)

and the **New** pre-pumice abrasive wheels. (page 5)





Fine products for the fields of ophthalmology, dermatology, plastic reconstructive surgery, and ocularistry

Order by phone, fax, or mail. We ship worldwide. Oculo-Plastik, Inc. 200 Sauvé Street West, Montreal Quebec H3L 1Y9 Canada ☎ +1 514 381-3292 • 1 888 381-3292 ≞ +1 514 381-1164 • 1 800 879-1849 sales@oculoplastik.com • www.oculoplastik.com

cata ocu EN 130214

Liquisteam-E

Pressurized Polymerization Unit

The pressure makes the difference.

Cure any size ocular prostheses without porosity. Due to the compressed air within the unit, water can be brought to a higher final temperature assuring a more complete polymerization.



Heat cure under pressure at it's best.

•Polymerization of acrylic for ocular prostheses.

•Use of mini-press (not included) recommended. •The unit holds 1-2-3 or 4 round ocular flasks with all-stainless-steel mini-press or 1 or 2 rectangular flasks with all-stainless-steel mini-press (not included).

•Variable temperature adjustment 0-120°C.

•Timer 0-60 minutes

•Completion alarm

•Internal pressure gauge and release valve (hot water drain valve)

•Safety "pop-off" pressure release

•Dry removal of the flasks after polymerization.

•Technical data:

*Width: 37 cm / Height: 25 cm / Depth: 34 cm

*Weight: approximately 13 kg

*Suggested working pressure: 3-4 BAR

*110-115 or 230 Volts / 1600 Watt. Voltage specific to each country. Unit includes plastic containers with

hose for draining hot water after curing. User needs to have access to a tank of compressed air from a compressor. Use of distilled water recommended.

•Note: Units made in Germany, adapted for 110-115 volts by manufacturer. Manufacturer's limited 2-years warranty applies. Item # 128000 for 2,050 € plus shipping from Montreal. (exchange rate set on day of shipment)




Up to 4 round flasks will fit, with allstainless-steel press.



Conformers.

(acrylic, unfinished) Modify them to your needs and polish the edges. Great fitting shapes and impression trays.



Items #5514-6(14-large), #5516-2(16-small), #5516-4(16-reg.), #5518-2(18-small), #5518-4(18-reg.), #5519-2(18/20-small), #5519-4(18/20-reg.), \$100 for 25,

A flatter conformer 22 in regular(5522-4) and small (5522-2) is also available.

Impression trays

Unfinished. Modify them to your needs, drill additional holes and polish. Simply wax a tube over the best hole. Comes in a set of 8, now with 8 drilled syringe tip caps. Includes 2 of each 4 sizes; extrasmall, small, medium, and large. Item # 5470-8

Complete set of 8, \$80













cata ocu EN 130214

The EXTRACTOR. "A small finger"



To help remove impression travs, conformers or prostheses. You will be happy you have one on each working table. Great for working with infants or sensitive corneo-sceral shell patients. Stainless-steel. Item # 5450. \$40 ea.,

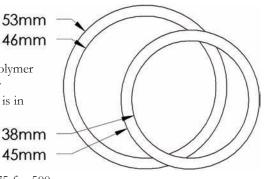
SUCTION CUPS

Traditional large red rubber Item #5360 In bags of 100, 500 & 1,000. Call for pricung.



Spacers (shims)

Add a little extra clear or pink polymer (for your final curing or for your enlargements.) 2 sizes. The large is in 0.4mm while the small is in 2 thicknesses: 0.5mm 38mm and 0.8mm:



Small, 0.5mm: Item#5462-05. \$75 for 500, Small, 0.8mm: Item#5462-08. \$95 for 500, Large, 0.4mm: Item#5466. \$50 for 500

PMMA monomer

We ship 5-gallon containers of Eshchem monomer by transport to continental USA only customers. Shipping charges will depend on customer location. FOB Essington, PA, USA. Call for pricing. Item #5095.

PMMA clear or opaque white thermoforming sheets

Look no more for PMMA sheets. Our practical sheets are 2" X 12" and 1/16" thick. Each is paper-coated. Clear sheet: Item#CS212116 \$10. each. Opaque white sheet: Item#WS212116 \$10. each.

cata ocu EN 130214

(OPVAL) Maximum Registering Validated Thermometer (-5°C – 200°C)

With protective stainless steel case. Length approximately 5-1/2". The (OPVAL) Maximum Registering Validated Thermometer is to be used with the Oculo-Plastik (maximum temperature reached) validated test. In order for this test to be valid, it must be performed only with the Oculo-Plastik Inc.




(OPVAL) Maximum Registering Validated Thermometer. The OPVAL thermometer is a maximum registering thermometer that will maintain the registered temperature even if it cools down. Designed with a constriction in the mercury column, the OPVAL Maximum Registering Validated Thermometer will display and retain the highest temperature obtained until manually "shaken down" or reset, similar to a fever thermometer. Validated instructions for MAXIMUM TEMPERATURE REACHED and use of OPVAL thermometer are included in the packaging of each OPVAL thermometer.


Item #128-TC \$96 each



Diamond coated acrylic trimmers

With a 1/4" shaft, these 9 grinding / finishing burs are exceptionally effective and durable. Available in 3 sizes (10, 14, and 18 mm) and 3 grits (fine-600, medium-200, and coarse-100). The bullet shape is ideal for our profession. 5210-10(10 mm-coarse), 5220-10(10 mm-medium), 5260-10(10 mm-fine) 5210-14(14 mm-coarse), 5220-14(14 mm-medium), 5260-14(14 mm-fine) 5210-18(18 mm-coarse), 5220-18(18 mm-medium), 5260-18(18 mm-fine) \$100 each or \$600 for complete set of 9



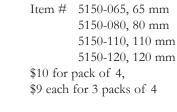


Round brass flask. Item # 5115 \$110 ea. for 1 flask, \$105 ea. for 5 flasks, \$100 ea. for 10 flasks, \$95 ea. for 25 flasks,





All-stainless-steel mini-presses for both brass flasks and Danz style flask. (with nuts, washers and bolts). Item # 5130-065, for single brass flask, 5130-110, for double brass flasks, 5130-080, for single Danz type flask, 5130-120, for double Danz type flasks. \$60 ea. for 1 mini-press, \$53 ea. for 5 mini-presses, \$50 ea. for 10 mini-presses.



stell M8 nuts & bolts,

Chrome platted wrench 13 mm for M8 bolts and nuts Item # 5160 \$8 ea.

cata ocu EN 130214

Shipping: FOB Montreal. Minimum order: \$100. All prices in U.S. \$

Flat black acrylic painting disks.

Our flat black acrylic painting disks come in 2 sizes and a thickness of 0.5mm. Flat. \$25 for 100, \$120 for 500, 12mm: Item # BAPD12 13mm: Item # BAPD13

The backing device for the curved black acrylic painting disks system

Essential when you want to pair the clear curved corneal button with the painted iris on a black curved disk. Without the backing device, optimum bonding will not occur.

IMPORTANT NOTE: Use a clear curved corneal button, which suits the curved disk radius, as not all curved corneal buttons have the appropriate radius. We supply you with matching pairs, DO NOT MIX THEM.



Each one of the four curved disks has its place on the backing device.

You may use a small amount of mono-poly under the curved black disk to hold it to the backing device. Wax is too thick.

To glue, you apply mono-poly simultaneously on both the painted disk and under the clear corneal button and rapidly place the button onto the disk, pressing firmly with 2 fingers. Before it starts to dry around the junction, release the pressure and verify visually if the button is centered, then reapply pressure for 30 seconds. By then, the joint should be dry enough, so that the two are stable and no delaminating is present.

We recommend that you let the assembled piece dry (in a painting hood, if you have one) in front of the exhaust for a minimum of 10 minutes, then immerse the assembled piece still on the backing device, in hot tap water. Use a pressure cooker (minimum 20 minutes at 20 lb - 1.5 BAR) with bottom filled with boiling water (20 mm) will pre-cure assembled disk/button and avoid disk sliding during curing of sclera.

Backing device.

Each starter kits includes a backing device. For an extra backing device. Item# BD-1234 \$50

OP Black acrylic painting disks.

Unique System/Value – Saves time.

Injection molded with an acrylic grade able to withstand higher temperatures than vinyl. Their primary advantage is that they can be ground and polished when the prosthesis is thin – a convenient feature nowadays with the larger implants being used. The uneven side of the black disk (with dull finish) should be painted on to further avoid displacement of the black disk when packing in sclera. Simply apply 3 coats of mono-poly ahead of time. Before painting, apply another coat. To accelerate drying, in between coats of mono-poly, place the painted disk in front of a ventilation exit within your painting hood. Acrylic disks will not twist as easily as vinyl ones, when subjected to heat. Apply mono-poly to bond clear button on flat or curved painted disk. Saves precious processing time, you can verify your results immediately. For curved disks, use of a special device for proper backing is crucial when bonding (see page 9).To cut down the size of the corneal button when the iris is either cured or glued, we use a Dremmel motor tool with a flat file. Some use a micro-lathe. It is best to use 1-2mm larger than needed to assure even contour after cutting down assembled iris.

New, 4 CURVED Black acrylic painting disks and matching clear corneal buttons



Our NEW curved black acrylic painting disks are useful when you need curved as opposed to a flat painting surface. Now comes in 2 radiuses: a new radius of 22 mm and a steeper 13mm in a thickness of 0.6mm. The new black acrylic painting disk 22 has a very slight curve (almost flat). This new disk 22 gives a more normal curved iris with depth under the limbus (instead of using flat). Comes with matching clear corneal button. For your thinnest, most-difficult-to-make ultra-thin prostheses, use the 13 mm radius with the new die with radius 9mm.


Each disk comes with a matching radius clear corneal button, with or without pupil. Disks not sold separately, except as replacements.

• Starter kit includes 6 each of 4 styles, black curved acrylic painting disks and 24 matching clear corneal buttons. Pupil sizes of buttons for each disk style: 2, 2.5, 3, 3.5, 4

mm and one without pupil. Comes with a special tool for gluing (a backing device, see page 9 for info) and a large button box.

Starter Kit Item#CB4APDK \$186. A value of \$246.
Individual set of one curved black acrylic painting disk and matching clear button with your choice of front radius 8 or 9 mm and of pupil (2, 2.5, 3, 3.5, 4mm): \$7.75 Without pupil \$7.25 With disk (size 12mm & radius 13mm) #I, button 12mm. With disk (size 12mm & radius 13mm) #II, button 13mm. With disk (size 12mm & radius 22mm) #III, butt 12mm. With disk (size 13mm & radius 22mm) #III, but. 12mm.
With disk (size 13mm & radius 22mm) #IV, but. 13mm.
Additional curved black acrylic painting disks for replacements \$12. for twenty.

Disk #I (size 12mm & radius 13mm), Item#:CD#1 Disk #II (size 13mm & radius 13mm), Item#:CD#2 Disk #III (size 12mm & radius 22mm), Item#:CD#3 Disk #IV (size 13mm & radius 22mm), Item#:CD#4



New! Grey pre-pumice abrasive wheels (25x15mm)

Soft pliable polishing wheels used inside of prostheses, after grinding and before pumice. Such a pumicing time-saver. Enables you to work dry and see better. Mount yourself with a mandrel. Item #5680-2515 **\$80 for bag of 20 wheels.**



You'll wonder how you managed without these.

Microwave flask & accessories



Flask. Item #5010 **\$100 ea.**

> Brass-FRP mini-press only (with platted nuts, flat washers and bolts). Item #5030 **\$50 ea.**

Used

since

1987.



Until out of stock.



REPLACEMENT FIBER REINFORCED PLASTIC (FRP) BAR. Item#5040 **\$25 ea.**

New! Self-contained monomer fume hood

The activated charcoal filter in this Self-contained Monomer Fume Hood absorbs monomer fumes when placed next to an open container of monomer.

The unit requires 110 VAC electrical current for operation of a quiet, motorized fan, which pulls monomer fumes into the activated charcoal filter. The motorized fan is activated with a lighted power switch. The charcoal filter may be replaced when needed. The bench top unit measures only 12" x 6-1/4" x 9". 360-FH Self-contained monomer fume hood 360-CF Charcoal filter for fume hood

Call for pricing.

cata ocu EN 130214



Can't ventilate outside? Then, the charcoal filter is your alternative!



of

Identic alginate

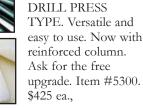
Sets in 2 minutes. White. Unscented. Hypo-allergenic, noncolored, non-flavoured, dust free, extra fast set . To impression the ocular socket with comfort. Packaged in a sealed bag. Upon request, we will include a brand new empty 1-liter bottle with tip. Item #27492 \$28 for 1 lb.

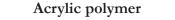


Wax sticks and chunks

Hard inlay wax sticks Ivory: Item #5310 Green: Item #5311. 1 lb box, \$45.-

Hard inlay wax chunks Ivory: Item #5312. Green: Item #5313 1 lb. box, \$ 30.- Scleral shell press





Clear, scleral white (internaly pigmented) and caruncle pink (internaly pigmented). Especially for your thin prostheses, our internally pigmented scleral white will be your best alternative due to its opacity. It is a plus for thin prostheses since the globe is less apparent behind the prosthesis. In 1 liter containers or in 4 liter containers

(1 liter equals 1.5 lbs.)

1 liter, \$61.50 (1.5 lbs. or \$41 /lb.),

4 liters, \$198 (6 lbs. or \$33 /lb.),

 $2 \ \mathrm{X}$ 4 liters and more, \$360 (12 lbs. or \$30 /lb.),

Clear: Item #5100. IP white sclera: Item #5110.



Pink: Item #5120.

Special selection of Color pencils

For or details of the iris, limbal blend and for veining.

In each new lot, each desired pencil must be tested to detect if the color will resist to the contact of mono-ploy and react during polymerization. Simply mark a test sclera with the color pencil number and cure clear over. Some of the reds and yellows will dissolve. Do not take for granted that a stable color in one lot will be automatically stable in another lot. Warning: Natural light exposed veins made with red pencils will fade over time (over 3-4 years). Better to use red tread for the veins that will be exposed to natural light.



Item # 5405LS. Special selection of pencils. \$210.

Patient's Booklet: "A different dimension, Adapting to Monocular Vision"

By Jewele Jones and Jack Diner B.A., B.C.O. with a foreword by Hamton Roy, M.D. and Wilma C. Diner, M.D. Illustrations by Jack Diner and Lee Allen. Having a patient who's well informed and understanding is half the work accomplished. Each of your patients should have one. Item # 5406. \$20 ea. for 1, \$10 ea. for 10



Aluminum iris buttons.

Joseph A. Legrand's idea to create the wax model. Our aluminum iris buttons have a standard size peg to match our corneal buttons. Black, flat or concave back. \$15 ea. for 1, \$14 ea. for 10,

<u>IIII</u>	Concave back
RR	Flat back

9.5mm: Item # AIBC9.5 10.5mm: Item # AIBC10.5
11.5mm: Item # AIBC11.5
12.5mm: Item # AIBC12.5
11.5mm: Item # AIBF11.5 12.5mm: Item # AIBF12.5

Iris button handlers.



Makes it easy to manipulate the aluminum iris button when heated. Great fitting tool and time saver. Item # 5402. \$30 cata ocu EN 130214